FLY THE FLAG

SP



ACTIVITY₈ FLY THE FLAG



RNLI lifeguards help look after visitors during the busier months on the beach





田

They use binoculars to watch people on the beach and in the sea to check if they need help

ACTIVITY: FLY THE FLAC

Lifeboats

1 1

They are ready to go at a moment's notice when help is needed







This shows the lifeguarded area and is the safest place to swim and bodyboard




ACTIVITY: FLY THE FLAG

Lifeboats

This flag shows an area for surfers, kayaks and other non powered craft. You should never swim or bodyboard here

You should NOT swim here




ACTIVITY: FLY THE FLAG

Lifeboats

Danger! Never go in the water under any circumstances when the red flag is flying

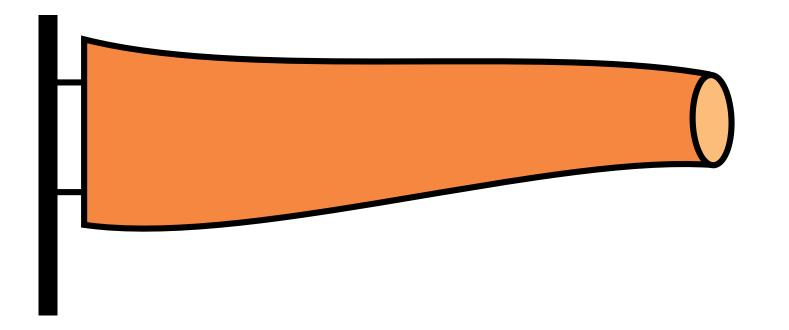
It is put up for many reasons but is mostly likely to be flown in bad weather such as fog and lightning

When this flag is flying you should NOT go in the water





This means never use inflatables when it is windy



ACTIVITY: FLY THE FLAG

Lifeboats

Which flag might you see on this beach?



The wind sock: because this beach looks very windy



Which flag might you see on this beach?















Which flags might you see on this beach?



The black and white flags: this means the area is to be used by surfers and other non-motorised water crafts

