

Class Teachers: Mrs Collins and Mrs Wallis

STREET'S C.S.		EYFS-	Weekly Plan	Teaching Assista	ant: Miss Woodward
W/C 19/04//21	<u>Monday</u>	<u>Tuesday</u>	<u>Wednesday</u>	<u>Thursday</u>	<u>Friday</u>
Phonics Phase 3	Learning goal: to learn phase 3 letters and sounds	Learning goal: to learn phase 3 letters and sounds	Learning goal: to learn phase 3 letters and sounds	Learning goal: to learn phase 3 letters and sounds	Learning goal: to learn phase 3 letters and sounds
I can read words and	Flash cards speed trials	Flash cards speed trials	Flash cards speed trials	Flash cards speed trials	Flash cards speed trials
simple sentences.	<u>qu</u> Introduce the qu digraph. Read words together that start with qu	Sh Revise qu Introduce the sh digraph. Read words together that have the sh	ch Revise qu and sh Introduce the ch digraph. Read words together that have the ch	Tricky words: he, she, me, be https://www.youtube.com/watch 2v=VzpAJVEOOW8	Revise - qu, sh, ch The digraph song - https://www.youtube.com/watch
	Write the words and play sound buttons: quiz, quick, quack, queen	sound Hold up captions on card or	sound Write the words and play sound	Tricky word hunt. Hide the	<u>?v=uEe-Jn-5I30</u>
	Yes/No questions Can a duck quack? Is a zebra a pet? Can a hen peck? Is a lemon	whiteboard. One child reads - encourage them to blend if they get stuck - then all children read together. I am in a rush to get to	buttons: chip, chop, chill, chin Hold up caption on card or whiteboard. Read together and	tricky words around the garden and classroom. Can they find them all? Read when found.	Play Yes/No game- get children to use thumbs up and thumbs down to show whether the answer is yes or no. Can a fish
	red? Can a fox get wet? Can a web buzz?	the shop. The cash is in the shop. I got a shell and a fish.	model blending tricky words. Is it fish and a bag of chips? The rich man had a big chin. The chicken got a chill.		quack? Is a shell a pet? Can a hen shop? Can a chicken buzz? Can a chip be as big as a fish? Can a chip be thick?
		Phonics Games for continuous pro	ovision: https://www.ictgames.com/r	nobilePage/tellATRex/index.html	
Literacy I can enjoy an increasing range of	Read the story of Jack and the Beanstalk. Can you name the characters? Who is good, who is bad in the story?	Listen to an alternative version of the story here - https://www.youtube.com/watch ?v=zurz-pL-uzw	Read the story of Jack and the Beanstalk. Practise writing some captions	Listen to an alternative version of the story here: https://www.youtube.com/watch ?v=uvoJmMW-Wbo	R.E Where do we belong? I can talk about the groups that I belong to.
books. I can use vocabulary	Should Jack have swapped his cow for the beans? Was Jack right to steal the harp	Could you spot what was different in the two versions of the traditional tale.	from the story with sound buttons - Fee, fi, fo fum Beans	What was different? Model Hot seating as Jack -	What is belonging? What groups or communities do you belong to? Draw a picture of something ot
from the books I have read.	and hen?		Jack Magic Cow	(mask.) Can the children ask questions? Can anyone be the giant?	somewhere you belong - family, the class, the village.




Class Teachers: Mrs Collins and Mrs Wallis Teaching Assistant: Miss Woodward

Weekly literacy task

Complete a story map of Jack and the Beanstalk (blow up to A3) Discuss as a group what happens first, next and after that. Join in with the repeated phrase of the giant.

Can you add any captions to your story map (use a word map)



If you are learning from home:

Complete lessons 1 - 4 based on another traditional tale: The Three Billy Goats Gruff

Lessons 1 - 4

<u>Maths</u> I can add two single-digit numbers.

Starter- Counting forwards and backwards to 20.

Introduction to addition.

Have two hoops on the floor and put some toys in each hoop.

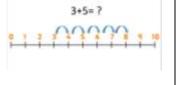
How many in each hoop?

How many altogether?



Starter- 1 more/1less up to 20.

Model addition using a Numerline (See PowerPoint).



Starter- Missing numbers on a numberline.

Show the children the following picture:



What could the number sentence be? E.g. 3 + 2 =

Starter- 1 more/1less up to 20.

Show the children the following picture:



What could the number sentence be? E.g. 2 + 6 =

PSHE
I know how to make friends to
stop myself from feeling lonely.

What do you look for in a friend?

What can you do if you see someone feeling lonely and what could you do if you are the one who is feeling lonely?

Weekly Maths task

Choose two number cards up to 9 and add them together.
The children can use Numicon/counters for support.



Class Teachers: Mrs Collins and Mrs Wallis Teaching Assistant: Miss Woodward

2 Create Your Own Addition Number Sentence 2				
		200		
	+			
			_	

If you are learning from home:

Daily Date Chart- https://www.ictgames.com/mobilePage/dateChart/index.html Lesson at Home - Please click here.

Discovery Time

Tuff Tray: See below UW: Beans and sunflower planting

PD: Picking up jelly beans with tweezers. Beanstalk finger gym. EAD: Jack and the Beanstalk Yoga.

Maths: Add the correct amount of leaves to the beanstalk. Count the beans to match the leaves

CL +Literacy: Role-play area-Home corner + Traditional tales Jack and the beanstalk finger puppets

Phonics: Word and picture match. Stepping stone sounds.

Tuff Tray: See below UW: Beans and sunflower planting

PD: Picking up jelly beans with tweezers. Beanstalk finger gym. Jack and the beanstalk cutting skills. Playdough challenges.

EAD: Jack and the Beanstalk Yoga.

Maths: Add the correct amount of leaves to the beanstalk Count the beans to match the leaves. Measure bean stalks with

CL +Literacy: Role-play area-Home corner + Traditional tales Jack and the beanstalk finger puppets

Phonics: Word and picture match. Stepping stone sounds. Tuff Tray: See below UW: Beans and sunflower planting

PD: Picking up jelly beans with tweezers. Beanstalk finger gym. Jack and the beanstalk cutting skills. Playdough challenges.

EAD: Jack and the Beanstalk Yoga.

Maths: Add the correct amount of leaves to the beanstalk Count the beans to match the leaves. Measure bean stalks with cubes.

CL +Literacy: Role-play area-Home corner + Traditional tales Jack and the beanstalk finger puppets

Phonics: Word and picture match. Stepping stone sounds. Tuff Tray: See below

UW: Beans and sunflower

planting

PD: Picking up jelly beans with tweezers. Beanstalk finger gym. Jack and the beanstalk cutting skills. Playdough challenges.

EAD: Jack and the Beanstalk Yoaa.

Maths: Add the correct amount of leaves to the beanstalk Count the beans to match the leaves. Measure bean stalks with cubes.

CL +Literacy: Role-play area-Home corner + Traditional tales Jack and the beanstalk finger puppets

Phonics: Word and picture match. Stepping stone sounds. Tuff Tray: See below UW: Beans and sunflower

planting

PD: Picking up jelly beans with tweezers. Beanstalk finger gym. Jack and the beanstalk cutting skills. Playdough challenges.

EAD: Jack and the Beanstalk Yoga.

Maths: Add the correct amount of leaves to the beanstalk Count the beans to match the leaves. Measure bean stalks with cubes.


CL +Literacy: Role-play area-Home corner + Traditional tales Jack and the beanstalk finger puppets

Phonics: Word and picture match. Stepping stone sounds.



Class Teachers: Mrs Collins and Mrs Wallis Teaching Assistant: Miss Woodward

Tuff Tray /Creative Ideas











Class Teachers: Mrs Collins and Mrs Wallis Teaching Assistant: Miss Woodward